5mm (T1 ¾) Package Discrete LED YELLOW, Low Current

BIVAR

5YDL-X

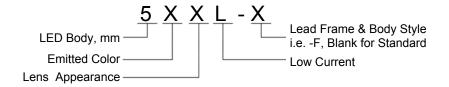
- ♦ Industry Standard 5mm (T1 ¾) Package
- RoHS Compliant
- ◆ Diffused Lens
- Available in Flange (F) and Standard (Blank) Lead Frame styles
- ♦ 2 mA Low Operating Current
- Ideal for Status Indication and Display



Bivar 5mm T1 ¾ Package 2 mA Low Current LED is special binned at 2 mA and is ideal for those applications where lower power budget is required such as solar panel or battery-powered portable devices. Bivar offers diffused LED lens for uniform light output. The Flanged LED is ideal for Panel Mount Clip & Ring assemblies and the Standard Lead frame LED is ideal for vertical spacer assemblies without lead bends.

Part Number	Material	Emitted Color	Peak. Wavelength λp(nm) TYP.	Lens Appearance	Viewing Angle	
5YDL-F	GaAsP/GaP	YELLOW	590nm	Yellow Diffused	40°	
5YDL			5901111	Yellow Diffused	45°	

Part Number Designation





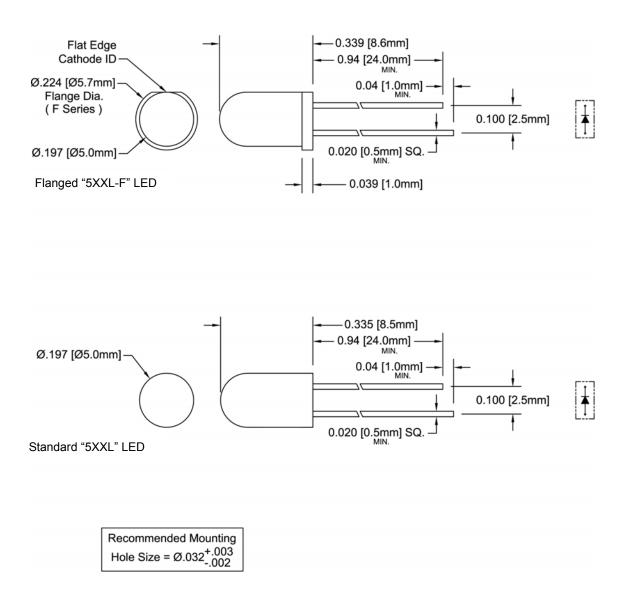




5mm (T1 ¾) Package Discrete LED YELLOW, Low Current



Outline Dimensions



Outline Drawings Notes:

1. All dimensions are in inches [millimeters].

2. Standard tolerance: ±0.010" unless otherwise noted.

3. Tolerance of overall epoxy outline: ±0.020" unless otherwise noted.

4. Epoxy meniscus may extend to 0.060" max.

5mm (T1 ¾) Package Discrete LED YELLOW, Low Current



Absolute Maximum Ratings

 $T_A = 25^{\circ}C$ unless otherwise noted

Power Dissipation	10 mW
Forward Current (DC)	7 mA
Peak Forward Current ¹	/ mA
Reverse Voltage	5 V
Operating Temperature Range	-25 ~ +85°C
Storage Temperature Range	-30 ~ +100°C
Lead Soldering Temperature (3 mm from the base of the epoxy bulb) ²	260°C

Notes: 1. 10% Duty Cycle, Pulse Width ≤ 0.1 msec.

2. Solder time less than 5 seconds at temperature extreme.

Electrical / Optical Characteristics

 $T_A = 25$ °C & $I_F = 2$ mA unless otherwise noted

Part Number		orwai Itage		F	comm orwai rent (rd	Reverse Current (µA)	Dominant Wavelength (nm) ²		Luminous Intensity Iv (mcd)			Viewing Angle 2 Θ ½ (deg)	
	MIN	TYP	MAX	MIN	TYP	MAX	MAX	MIN	TYP	MAX	MIN	TYP	MAX	TYP
5YDL-F	,	/ 20	2.6	,	2	1	100	1	1	/	1	4	/	40
5YDL	/ 2.0	2.0		/	2			1	1	/	/	4	/	45

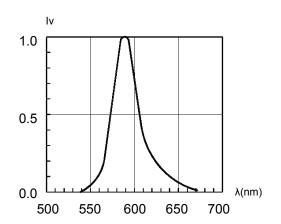
Notes: 1. Tolerance of forward voltage: ±0.05V. 2. Tolerance of dominant wavelength: ±1.0nm.

5mm (T1 ¾) Package Discrete LED YELLOW, Low Current



Typical Electrical / Optical Characteristics

 $T_A = 25$ °C unless otherwise noted



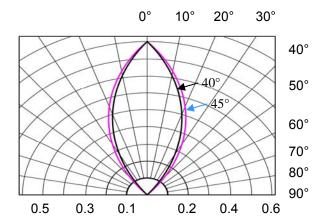


Fig. 1 Relative Luminous Intensity vs. Wavelength

Fig. 2 Directivity Radiation Diagram

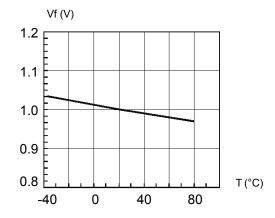


Fig. 3 Forward Voltage vs. Temperature

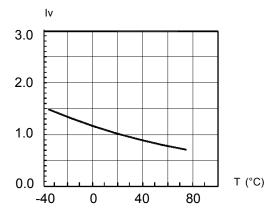
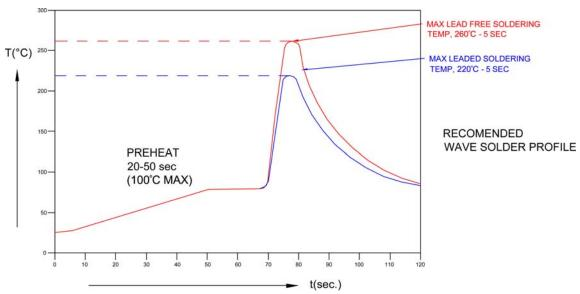


Fig. 4 Relative Luminous Intensity vs. Temperature

5mm (T1 ¾) Package Discrete LED YELLOW, Low Current

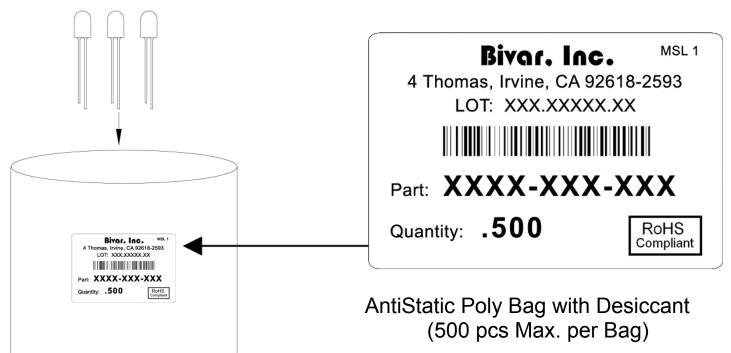


Recommended Soldering Conditions



Recommended Lead Free Wave Soldering Profile					
Preheat Temperature: 100°C Max.	Peak Temperature: 260°C Max.				
Preheat Time: 20 ~ 50 Seconds	Solder Time Above 217°C: 5 Seconds Max.				
Note: Turn off top heater at preheat to prevent the lamp body directly exposed to the heat source.					

Packaging and Labeling Plan



Bivar reserves the right to make changes at any time without notice.